

# V1153 12-Port Rugged XMC FPGA Card

## **Benefits**

High-density FPGA XMC card for next generation data distribution and signal intelligence systems

VITA 20 compliant and built for harsh embedded environments

Versatile hardware design supports Ethernet, Fibre Channel, sFPDP, and ARINC 818-2

Perfect for on-board data processing via resource-rich Xilinx FPGAs

A COTS solution optimized for SWaP (size, weight and power)

Modular optics for greatest field flexibility from 1G to 25G

Real-time data streaming directly from sensors

Rx/Tx optical transceivers with standard flyover fiber cables to front panel MPO connector or backplane MT connector

### **Features**

Up to twelve (12) 1G to 25G optical ports via MPO front panel I/O or VITA 66 optical backplane I/O. Electrical I/O via Pn6 also available. See table below for available channel-count based on I/O configuration.

V1153 Interface Configuration Options										
Ductorel		Optical		Electrical						
Protocol	4-Port	8-Port	12-Port	Pn5	Pn6					
100G Ethernet	1	2	N/A	N/A	N/A					
40G Ethernet	1	2	3	2	2					
25G Ethernet	4	8	N/A	N/A	N/A					
10G Ethernet	4	8	12	8	8					
1G Ethernet	4	8	12	8	8					
1/2/4/8/16Gbs Fibre Channel	4	8	12	8	8					
1/2/2.5/4.25/5Gbs sFPDP	4	8	12	8	8					
ARINC 818 (Up to 16Gbs)	4	8	12	8	8					
Aurora (Up to 16Gbs)	4	8	12	8	8					
PCle (Gen3 x 8)	N/A	N/A	N/A	1	1					

Xilinx Virtex/Kintex UltraScale/UltraScale+ FPGA

Supports PCIe Gen3 x 16 and Gen4 x 8

PPS time synchronization with  $\mu$ Sec resolution

Thermal sensors for monitoring card temperature

Robust FPGA development framework

Advanced APIs that support multi-core and multi-processor architectures

Optimized Linux drivers and libraries

UDP offload engine for real-time communication

Streaming front-end FPGA core for quick sensor integration

Available in air- and conduction-cooled XMC form factors

### Overview

Purpose-built for extreme, high-bandwidth interface and FPGA coprocessing applications, the V1153 will withstand harsh environments while staying within your SWaP and budget requirements. New Wave's V1153 card provides the highest port density, bandwidth, and processing power for radar, signal intelligence, remote sensing, medical imaging, and embedded telecommunications systems in a single XMC form factor.

New Wave DV's V1153 dramatically increases interface bandwidth and provides plenty of user FPGA resources for custom signal processing and data acquisition. Supporting temperature ranges from -40°C to +85°C and complying with VITA 20 standards, each V1153 XMC card delivers a reliable, long-lasting solution for your rugged embedded needs.

#### **Multiple Configuration Options**

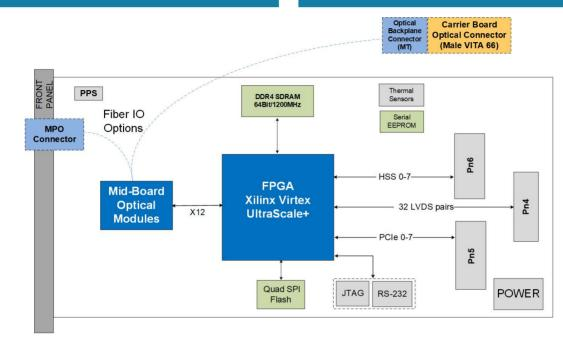
- 4-Port to 12-Port optical (Front Panel or Backplane Options)
- 8-Port electrical backplane (1G to 16G)

### Increased Bandwidth & Flexibility

The V1153 is the industry's most advanced XMC solution designed to provide a real time high-bandwidth network interface and processing module for next generation radar, signal intelligence, and medical imaging systems. It comes with a range of Xilinx Virtex/Kintex UltraScale+ FPGAs, different memory configurations to meet application requirements, and support host interfaces using PCle, Ethernet, and XAUI. Design flexibility to meet application requirements results in optimized SWaP, shorter development cycle, and enhanced performance.



# V1153 12-Port Rugged XMC FPGA Card



#### > V1153 XMC Block Diagram

# **Optional Protocol Engines**

The V1153 is an extremely flexible FPGA-based interface card. The card features all of the necessary hardware, FPGA IP cores, plus software drivers to support Ethernet, Fibre Channel, sFPDP, and ARINC 818. New Wave also offers options for custom high-speed serial protocols or user-developed IP cores.

### Simplified Programmability Framework

The V1153 can optionally ship with a Development Framework, a fully-integrated and flexible toolset that provides the infrastructure necessary to ensure rapid deployment of custom applications. The framework abstracts the details of the protocol and interfaces, memory controllers and host fabric interfaces, thereby reducing the development effort and schedule for designers to implement custom solutions.

# Multi-Processor Multi-Core Support

The V1153 is uniquely suited to system architectures involving multiple processing cards on a common switched data plane. Specifically, the V1153 supports shared access from multiple host processors, enabling it to function as a cost-effective, high performance gateway. This feature enables a single high-speed pipe to carry multiple virtual channels in systems that need to spread or load-balance sensor data across processor farms.

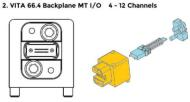
### **Connector Types**

#### The V1153 offers five different I/O options:

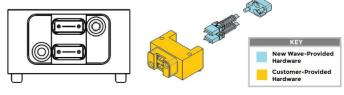
- Electrical Backplane Connector via Pn6
- Optical Front Panel MPO Connector
- Optical Backplane MT Connector for VITA 66.1
- Optical Backplane MT Connector for VITA 66.4
- Custom Optical Cabling/Connector Options

Each optical connector provides from 1 to 12 ports. Only one optical connector style can be used at a time. It is possible to use both the Pn6 electrical and optical interface simultaneously.





3. VITA 66.1 Backplane MT I/O 4 - 12 Channels



# V1153 12-Port Rugged XMC FPGA Card

# **Operation Customization**

The V1153 is an FPGA-based network card that can be customized to fit your requirements. New Wave provides access to the FPGA for customers to customize, however New Wave can also modify existing cores or develop new cores for your applications. If you have specific networking requirements, New Wave can help you accomplish your goals.

# **Complete Product Support Program**

New Wave DV prides itself on its excellent customer support, a fact that is echoed by our customers. New Wave DV provides industry standard warranty on its products, but it is the human factor that makes our support so valuable to our customers. Our team takes the time and effort to ensure that the customer experience with our products is a positive one.

# **Our Commitment**

New Wave DV is committed to providing the latest innovations in technology, architectures, and techniques to keep our customers one step ahead of the rest. Our products, complete with the Development Framework, are intended to offer our customers an entirely unique out-of-the-box experience.

# **Alternate Form Factors**

The V1153 is designed for use in a variety of mission-critical applications. Whether you need its capabilities in XMC or other form factors such as VPX, PCIe, PXIe, or others, we're happy to help accommodate your needs and provide you with the solution best suited for your success.







PCle

## **Technical Specifications**

#### NETWORK INTERFACE

Up to twelve (12) 1G to 25G optical ports (front & backplane options) • 850nm multi-mode optics

Eight electrical ports to Pn6 (high-speed mezzanine connector)

#### ETHERNET PROTOCOLS

TCP, UDP, ARP, ICMP, Multicast, Broadcast

FIBRE CHANNEL PROTOCOLS

RDMA, ASM, AV

#### ADDITIONAL PROTOCOLS

sFPDP, ARINC 818-2

#### **FPGA DEVICE**

Xilinx Virtex UltraScale+ (VU3P); Xilinx Virtex UltraScale (VU065 to VU095) Xilinx Kintex UltraScale (KU095)

#### MEMORY

One bank of 8GB up to 1200MHz DDR4 SDRAM

#### FLASH

One 1Gb memory for storing a default and recovery configuration images

#### **HOST INTERFACE**

PCI Express (Gen4) x8 (Pn5); (Gen3) x16 (Pn5 & Pn6) Two XAUI (Pn5), Two XAUI (Pn6)

#### EXTERNAL INTERFACE

32 differential pairs (user configurable) PPS Interface for time synchronization with μsecond resolution RS-232 serial interface for debug

#### THERMAL SENSORS

2 digital temperature sensors

#### COMPLIANCE

VITA 20, 42.2, 42.3, 42.6, 47.1 (ECC4), 61.0 IEEE 802.3ae 2002; IEEE 802.3ba 2010 FC-FS-3 INCITS 470-2011

#### PHYSICAL CHARACTERISTICS

Dimensions: 74 mm (width) x 143.75 mm (length) Weight: 0.276 lbs

#### **POWER CHARACTERISTICS**

Power Draw: Maximum 25W Power Supply: 12V

#### TEMPERATURE

Operating: -40° C to 55° C at 250 LFM (air-cooled) Operating: -40° C to 85° C (conduction-cooled) Storage: -55° C to 105°C

#### ALTITUDE

Up to 60,000ft incl. Rapid Decompression

								Optional		
400 Series		- 01153 - <sup>Model</sup>		3 -	"₩" - Board	IP Configuration Select 1 IP Option		۲۲۲۲۰۰ Coating Configuration	"Z" Carrier Configuration Select 1 Carrier Option	
					Configuration Select 1 Board Config			Select 1 Coating Option		
7									WVV	
Confiq #	_	Configu	ration	Ontion	Dotaile			400-011		
VITA42	VITA61	FPGA	DDR4	P14*	Optical IO*	Ports	Rate	400-011		
00	38	VU3P	N	Р	DNP	-	-			
01	39	VU3P	N	P	Front Panel MPO	4	1-10G	$\Sigma$		
02	40	VU3P	N	DNP	VITA66 Backplane	4	1-10G	Config # Description		
03	41	VU3P	N	P	Front Panel MPO	12	1-10G	02 Fibre Channel ASM II		
04	42	VU3P	N	DNP	VITA66 Backplane	12	1-10G	17	sFPDP IP Core	
05	43	VU3P	N	P	Front Panel MPO	4	1-25G	21	Fibre Channel ULP IP Co	
06	44	VU3P	N	DNP	VITA66 Backplane	4	1-25G	22	ARINC-818 IP Core	
07	45	VU3P	N	P	Front Panel MPO	8	1-25G	00	No IP	
08	46	VU3P	N	DNP	VITA66 Backplane	8	1-25G			
10	47	VU3P	Y	Р	DNP	-	-			
11	48	VU3P	Y	P	Front Panel MPO	4	1-10G			
12	49	VU3P	Y	DNP	VITA66 Backplane	4	1-10G	Config #	Description	
13	50	VU3P	Y	P	Front Panel MPO	12	1-10G	AR	Acrylic conformal coat	
14	51	VU3P	Y	DNP	VITA66 Backplane	12	1-10G	UR	Urethane conformal coat	
15	52	VU3P	Y	P	Front Panel MPO	4	1-25G	ER	Epoxy conformal coat	
16	53	VU3P	Y	DNP	VITA66 Backplane	4	1-25G	SR	Silicone conformal coat	
17	54	VU3P	Y	Р	Front Panel MPO	8	1-25G	XY	Parylene conformal coat	
18	55	VU3P	Y	DNP	VITA66 Backplane	8	1-25G	BLANK	No conformal coat	
20	56	KU095	N	Р	DNP	-	-		•	
21	57	KU095	N	Р	Front Panel MPO	4	1-10G			
22	58	KU095	N	DNP	VITA66 Backplane	4	1-10G	Z		
23	59	KU095	N	Р	Front Panel MPO	12	1-10G	Config # Description		
24	60	KU095	N	DNP	VITA66 Backplane	12	1-10G		XMC delivered in PCIe fo	
25	61	KU095	N	Р	Front Panel MPO	8	1-10G	PE	factor via carrier card	
26	62	KU095	N	DNP	VITA66 Backplane	8	1-10G		XMC delivered in conduction-cooled	
30	63	KU095	Y	Р	DNP	-	-	3V	3U VPX form factor	
31	64	KU095	Y	Р	Front Panel MPO	4	1-10G		XMC delivered in air-cool	
32	65	KU095	Y	DNP	VITA66 Backplane	4	1-10G	3A	3U VPX form factor	
33	66	KU095	Y	Р	Front Panel MPO	12	1-10G	РХ	XMC delivered in PXIe fo factor via carrier card	
34	67	KU095	Y	DNP	VITA66 Backplane	12	1-10G		XMC delivered in XMC fo	
35	68	KU095	Y	Р	Front Panel MPO	8	1-10G	BLANK	factor without carrier car	
36	69	KU095	Y	DNP	VITA66 Backplane	8	1-10G	Ade	ditional options available.	
#70 - <b>90</b>	#87 <b>97</b>	VU3P	Reserve	ed DNP	Reserved Re	served	-		Please inquire.	
93	91	KU095	N	DNP	DNP	-				
98	92	KU095	Y	DNP	DNP		_			
99	94	KU095	Y	DNP	Front Panel MPO	4	- 1-10G			
89	95	VU3P	N	DNP	DNP	-	-			

# V1153 Hardware Part Number Configuration

\*P = Populate; DNP = Do Not Populate

#### FOR MORE INFORMATION

www.newwavedv.com info@newwavedv.com Phone +1 952-224-9201 New Wave DV 10260 Viking Drive, Ste 250 Eden Prairie, MN 55344 USA



New Wave Design and Verification LLC (New Wave DV) reserves the right to modify any product without prior notice. All trademarks are the property of their respective owners. Copyright © 2021 New Wave DV. All rights reserved. Revision: Nov 2, 2021.